



WHAT IS A SOCIAL SECURITY NUMBER (SSN)?



Social Security Number is a taxpayer identification number

Must have a SSN to work in the U.S., including non-immigrants (F-1 & J-1 visa holders)

Social Security Number is unique to each individual and you will keep for life.

Social Security Number is NOT a work Permit!



HOW TO BE ELIGIBLE TO APPLY FOR A SSN?



Student must have a job offer!

QUALIFYING JOB OFFERS:

- New students must wait at least 5 days after completing their Required International Check-in documents AND must meet the requirements for "Continuing students," below:
- ☐ Continuing students can apply no more than 30 days before:
 - ☐ F-1 On-campus employment start date on the offer letter
 - ☐ F-1 <u>Curricular Practical Training (CPT)</u> start date on their I-20
 - ☐ J-1 On-campus employment start date on the J-1 On-Campus Authorization Form



ELIGIBILITY REQUIREMENTS FOR ON AND OFF CAMPUS EMPLOYMENT




- Student must be in <u>GOOD</u> ACADEMIC STANDING
 - Being on **probation** disqualifies students from participating in any employment!
- Must be a currently enrolled student at CSUDH
- Must receive a job offer letter from hiring department or Human Resources



JOB OFFER LETTER REQUIREMENTS

The Job Offer letter must contain the following items and information:

- ✓ Printed on letterhead/stationery
- ✓ Student's Complete Name
- ✓ Job Title
- ✓ General description of the job duties
- ✓ Anticipated or actual start date
- ✓ Number of work hours per week
- **✓** Employer Identification Number
- ✓ Immediate supervisor's name, title, & phone number
- ✓ Supervisor or Human Resources Signature





WHAT TO DO AFTER YOU RECEIVE A JOB OFFER

CONTACT THE INTERNATIONAL STUDENT SERVICES (ISS) OFFICE TO DISCUSS THE NEXT STEPS:






DOCUMENTS REQUIRED TO APPLY FOR SSN

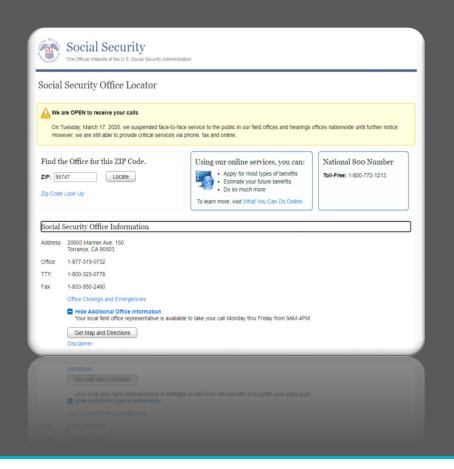
Documents required to take to the Social Security Administration Office:

- ✓ Job Offer Letter (from Hiring department)
- ✓ ISS SSN Support Letter
- ✓ Passport ID
- ✓ F-1/ J-1 Visa Stamp
- ✓ I-94 Document (<u>Download Most Recent I-94</u>)
- ✓ I-20/DS-2019
- ✓ Social Security Application Form SS-5: https://www.ssa.gov/forms/





SOCIAL SECURITY ADMINISTRATION OFFICES



Social Security Administration Offices are not located on-campus

- Social Security Administration offices are open Monday through Friday (except observed holidays).
- No appointment needed.
- To find your nearest social security office, check the office locator by adding your zip code:

https://secure.ssa.gov/ICON/main.jsp#officeResults



SOCIAL SECURITY NUMBER SAFETY

SSN is a unique ID, it is often the target of "identity theft". Therefore, you should be very careful about where and to whom you give your SSN.

- Never carry your Social Security card or number with you. Keep it at home in a secure place.
- Only give your SSN to someone who has a specific and legitimate need for it.
- Be very careful with any forms, applications or other materials that may have your SSN on them.
- Never give your SSN to someone who phones you. You should initiate the call or meet in person.
- Never reply to email or web sites that request an SSN.





