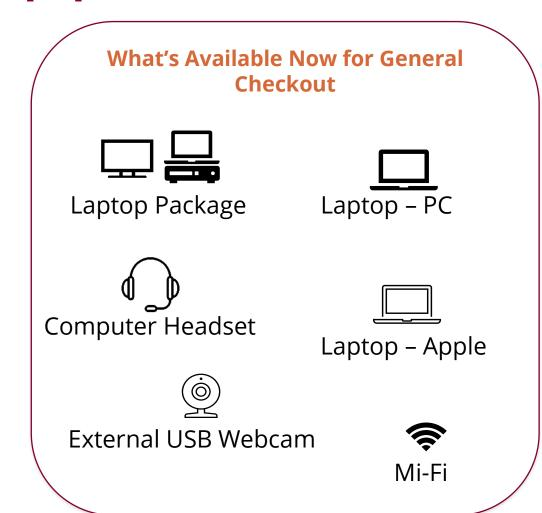
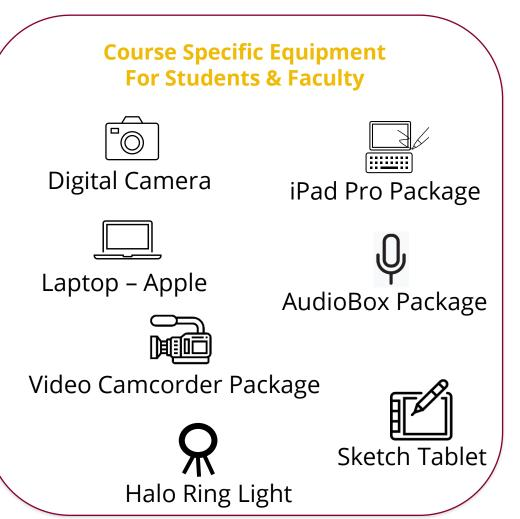




Technology Checkout Program Equipment Available for Checkout

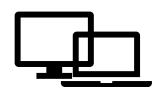




Technology Checkout Process - General Overview



Once you authenticate and based on credentials, a qualified user will be presented with their available device(s) options to choose from.



2

User selects equipment type and pick-up date. A shipping option has been recently added for select equipment.

We are open M-F from 9:00 am to 5:00 pm (Appointment only)



Once a user submits a request, she will receive a confirmation email with ticket number and contract and URL with instructions to sign

http://techcheckout.csudh.edu



4

Reminder emails will be sent in 24, and 48-hour increments, with pick-up instructions, as well as reminder to sign contract if user has not already done so.

the loaner contract onlin More info on TechCheckout

TechCheckout Knowledge Base

Important: As a safety measure, and to promote social distancing, four pick up rooms will be designated for pick-up locations.



Toro Virtual Computer Lab



https://tvl.csudh.edu

Specification

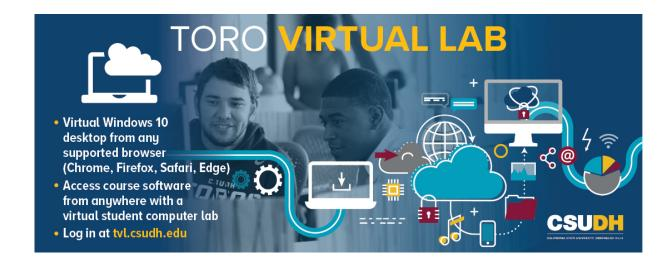
- 250 Virtual Computers
- 8Gb RAM
- 180Gb Hard Drive

- Microsoft Office 365
- Adobe Suite
- Mathematica, SPSS, Matlab
- Gaussian, MestReNova, Spartan (and more)

Toro Virtual Computer Lab

Highlight of Toro Virtual Lab

- Use software with needing to install on your own computers/laptops
- More robust and faster computer
- Access from a supported browser (Chrome, Firefox, Safari, Edge)
- Note that Internet Explorer (IE) browser is NOT SUPPORTED or able to access



More info on Toro Virtual Lab

IT Knowledge Base

Toro Virtual Lab Knowledge Base

