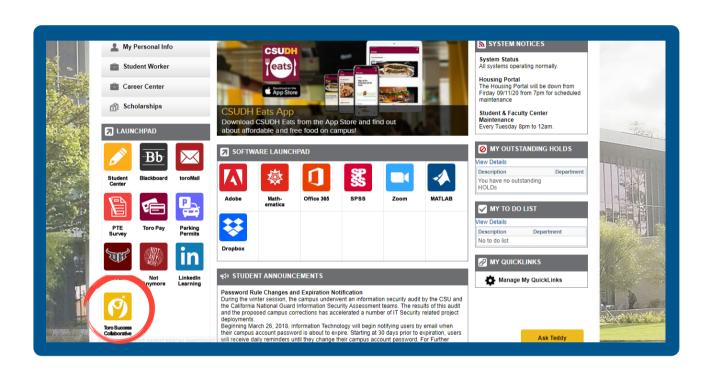


Need To Cancel Your Appointment?

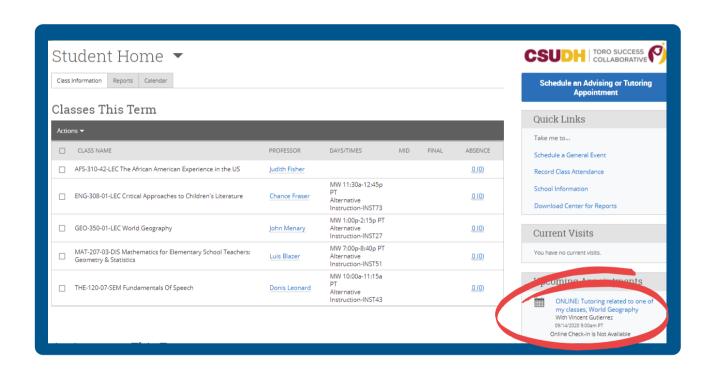


CSUDH TORO LEARNING & TESTING CENTER



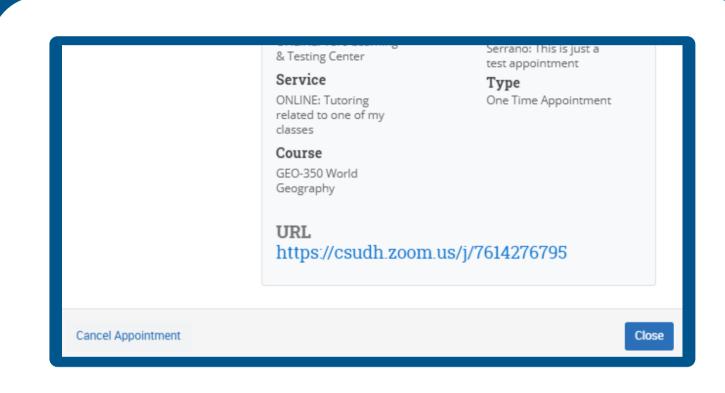
Log into your myCSUDH portal and click on the "Toro Success Collaborative" icon in your Launchpad.





Look for the appointment you wish to cancel under "Upcoming Appointments" on the bottom right of the screen. Select your appointment.





Click on "Cancel Appointment" on the bottom left corner of your appointment window.

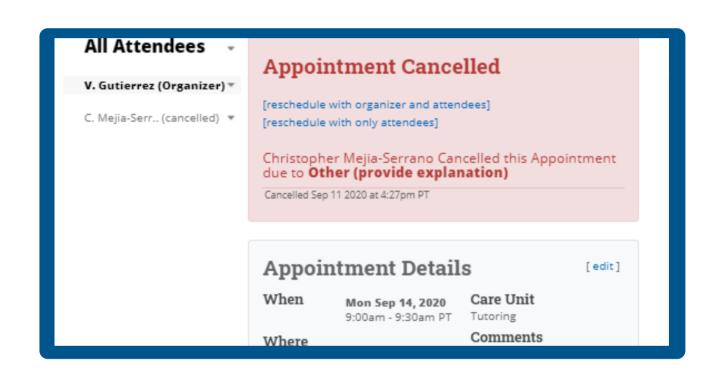


All Attendees V. Gutierrez (Organizer) C. Mejia-Serrano	Cancel Appointment Cancel Appointment For: Entire Appointment * Reason: Other (provide explanation) *
	Comments:

On the cancellation page, select "Entire Appointment".
Under "Reason", please select the reason that best describes why you are cancelling.

Lastly, select "Mark as Cancelled" at the bottom left of the window.





Your appointment is successfully cancelled once you see this message